









Output T.2.3

Creative 3D environments and objects of historic sites















Developing artworks: Emilia Serra



Egnazia Archaeological Museum: selection of archaeological material to be 3D scanned by Bari Polytechnic University















Developing artworks: Emilia Serra



Egnazia Archaeological Museum: selection of archaeological material to be scanned by Bari Polytechnic University















Developing artworks: Emilia Serra





Egnazia Archaeological Museum: selection of archaeological fragments for setting up the back wall















Developing artworks: Emilia Serra



Egnazia Archaeological Museum: selection of archaeological fragments for setting up the back wall















Developing artworks: Emilia Serra



Grottaglie, ceramist Mimmo Vestita's workshop: selection of ceramic fragments for setting up the side walls















Developing artworks: Emilia Serra







Production of the "pla" prints by Bari Polytechnic University, designed by E. Serra for the side walls set-up
















Developing artworks: Emilia Serra



Production of the compositions with the archaeological fragments and gypsum for the back wall set-up















Developing artworks: Emilia Serra



Production of the knobs by ceramist M. Vestita, designed by Emilia Serra for the side wall set-up















Developing artworks: Emilia Serra



Production of bones and toy cars by ceramist M. Vestita, designed by Emilia Serra for the side wall set-up















Developing artworks: Emilia Serra



Production of the compositions with the ceramic fragments for the side wall set-up















Developing artworks: Emilia Serra



Images of final results















Developing artworks: Paolo Gep Cucco



Gioia del Colle Castle: architectural structures, inner courtyard
















Developing artworks: Paolo Gep Cucco



Gioia del Colle Castle: 3D architectural models developed by Politecnico di Bari, inner courtyard















Developing artworks: Paolo Gep Cucco



Gioia del Colle Castle: architectural structures, throne hall















Developing artworks: Paolo Gep Cucco



Gioia del Colle Castle: 3D architectural models developed by the Politecnico di Bari, throne hall















Developing artworks: Paolo Gep Cucco





Selection of images from Frederick's iconography for the storytelling
















Developing artworks: Paolo Gep Cucco


















Developing artworks: Paolo Gep Cucco









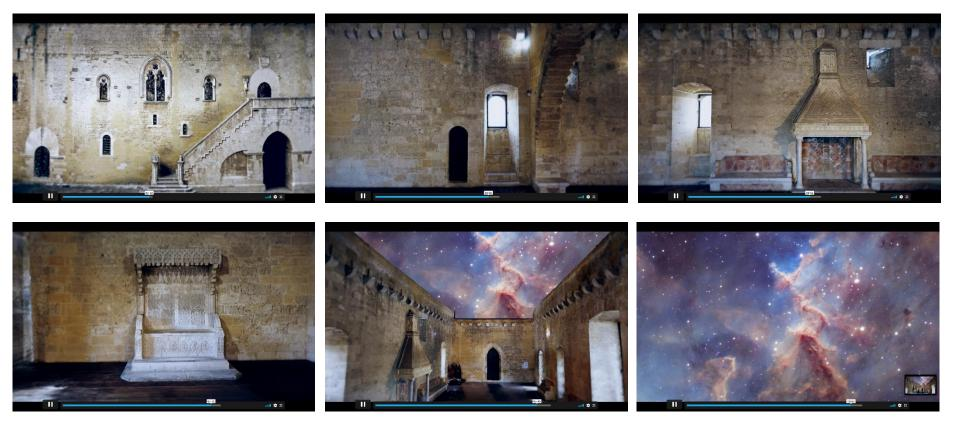








Developing artworks: Paolo Gep Cucco

















Developing artworks: Paolo Gep Cucco















Developing artworks: Paolo Gep Cucco



Images of final results: Gioia del Colle Castle, installation of the "painting"









